Regulated current sources





SZP-73

- regulated current source in a small case
- two-coloured LED display (4-digits, IP 40)
- passive output 4-20 mA with galvanic separation
- power supply output: 24V DC
- RS-485 / Modbus RTU
- changing the current values by "^" and "v" keys
- free configuration software S-Config

Regulated current source **SZP-73** allows generation of user settable current (in range 4-20 mA). Increasing and decreasing of output current can be made using local keyboard. Device displays present value of output current recalculated according to set display range (-999 to 9999 with free selectable decimal point). Quick view and regulation of output current is possible at any time. The device can replace all two wire analogue current sources (4-20 mA) used for controlling of industrial processes. The 24V DC / 100 mA output is designed to supply measuring transducers, and the RS-485 port enables data transmission in production process monitoring systems. The meter can be configured with the local keyboard or free S-Config software via the RS-485 communication port.

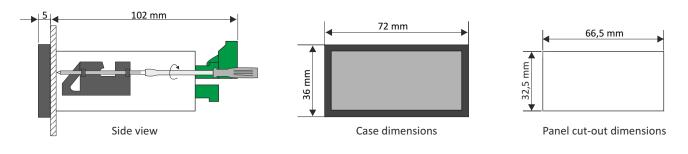
TECHNICAL DATA

Power supply Power consumption	19V ÷ 50V DC; 16V ÷ 35V AC or 85 ÷ 260V AC/DC, all separated for 85 ÷ 260V AC/DC and 16V ÷ 35V AC power supply: max. 4,5 VA; for 19V ÷ 50V DC power supply: max. 4,5 W
Display	<u>standard:</u> LED, two-coloured (red-green), 4 x 13 mm (IP 40) <u>option:</u> LED, red, 5 x 9 mm (IP 65) with 8-step adjustment of brighness
Displayed values	-999 ÷ 9999 + decimal point
Output	4-20 mA (passive), isolated, power supply: min. 6,5 V
Power supply output	24V DC +5%, -10% / max. 100 mA, stabilized
Accuracy	0.1% @25°C ± one digit
Stability	50 ppm/°C
Communication interface	RS-485, 8N1 and 8N2, 1200 bit/s ÷ 115200 bit/s, Modbus RTU (not galvanically isolated)
Operating temp.	0°C ÷ +50°C (standard), -20°C ÷ +50°C (option)
Storage temp.	-10°C ÷ +70°C (standard), -20°C ÷ +70°C (depending on option)
Protection class	depending on display size: <u>5 x 9 mm display</u> : IP 65 (front), available additional frame IP 65 for panel cut-out sealing; IP 20 (case and connection clips) <u>4 x 13 mm display</u> : IP 40 (front); IP 20 (case and connection clips)
Case	panel mounting; material: NORYL - GFN2S E1
Dimensions	<u>case (WxHxD)</u> : 72 x 36 x 97 mm <u>panel cut-out dimensions</u> : 66,5 x 32,5 mm <u>installation depth</u> : min. 102 mm <u>board thickness</u> : standard 7 mm or other depending on used board thickness brackets (see Accessories)
Weight	145 g max.

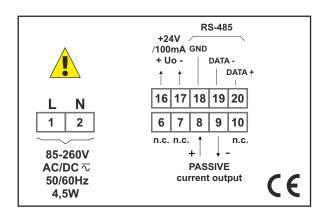
KKATAEN_v1.16.111

🖸 simex

DIMENSIONS



EXAMPLARY PIN ASSIGNMENTS



ORDERING

SZP-73-0015-1-X-XX1

- <u>options:</u>
- **00** : no options
- 01 : IP 65 frame
- 08 : operating temp. -20°C ÷ +50°C
- **OP** : IP 65 frame + operating temp. -20°C ÷ +50°C

— power supply:

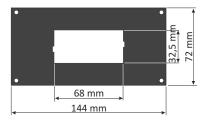
- 3:24V AC/DC
- 4 : 85V 260V AC/DC





MOUNTING PLATES





SMP-147/73 to mount 72 x 36 mm size unit in place of 144 x 72 mm cut-out

BOARD THICKNESS BRACKETS / ADAPTORS



SPH-07 1 ÷ 7 mm board thickness brackets (2 pcs) standard included with device



SPH-05 1 ÷ 5 mm board thickness brackets (2 pcs)



SPH-45 1 ÷ 45 mm board thickness brackets (2 pcs)

SOFTWARE





CONVERTERS



S-Config 2 is used for the simultaneous detection of devices in multiple Modbus RTU networks and allows user to change the configuration of most of them. For each detected device a list of its registers, which the user can modify, is displayed and also additional informations about device parameters (type, address in the network, etc.).
S-Config software can be downloaded from SIMEX website at www.simex.pl

SimCorder Soft is a visualisation application created to facilitate work with advanced networks of the SIMEX devices, for acquisition, visualisation, reporting, archiving, exporting and printing of measurement data from all network devices. You can download measurements from the devices automatically or on demand. There is a possibility of immediate notification about emergency states via SMS or e-mail, which will often allow to quickly resolve an arising problem while avoiding long and expensive stoppages. You can view the measurement data, emergency states and configuration via the internet at every time.

The **SRS-U4** module is designed to connect a USB host to slave devices equipped with RS-485 interface. The PC with special software can be used as a host. The **SRS-U4** unit guarantees full galvanic isolation between USB and RS-485 circuits. The converter can work with any devices equipped with RS-485 interface and contains integrated circuit which supports USB 1.1 and USB 2.0 standards. The main purpose is connection of PC host computer with industrial data acquisition and visualisation systems based on RS-485 interface.

The **SRS-U4** can be also manufactured with DIN mounting adaptor.